
# **Skateboard Deterrents**





# **Options**

**Installation on timber** or steel slatted seat: (In order of picture)

SD1 – Stainless steel edge fitting

SD2 – Cast bronze edge fitting

SD3 – Cast aluminium edge fitting

SD4 - Brass round


SD5 - Stainless steel round

SD8 – Stainless steel edge insert, folded plate

**Installation on concrete** or masonry

SD6 – Stainless steel insert

SD7 – Stainless steel edge insert



We are happy to advise the correct skateboard deterrent needed for the type of seat ordered. When ordered in conjunction with a seat or bench, we will also install the skateboard deterrents for you.






### On Seats 1800mm long with Arms:

Recommended number: 2 Installed 600mm

from seat sides



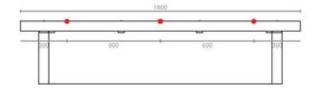
## On Seats 1800mm long with No Arms:

Recommended number: 3 Installed 300mm from seat sides & one in the centre



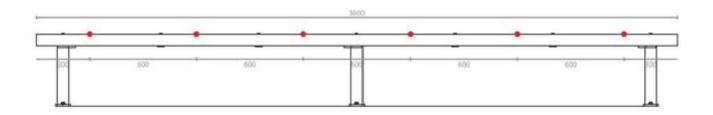
#### On Benches 1800mm long

Recommended number: 3 per exposed side 300mm from seat sides & one in the centre



### On Seats and Benches longer than 1800mm

300mm from seat sides & approx. 600mm apart along centre Per each exposed side



# Warning

As each situation is unique, recommendations above are for general reference only. It is the responsibility of the customer to determine the optimum number of skateboard deterrents to be used and to ensure correct installation (unless installed by fel. Group Limited). fel. Group Limited is not responsible should any vandalism occur due to skateboarders.